Iot Based Water Distribution System For Quarters

Mrs Sandhya Shinde¹, Pratima Surse², Rameshwari Surve³, Noel Babu⁴

*Electronics & Telecommunication, Dr. D. Y. Patil Institute of Engineering Management & Research,

Akurdi

¹sandhyamandhare16@gmail.com ²pratusurse2500@gmail.com ³surverameshwari@gmail.com ⁴noelbabudelhi@gmail.com

Abstract—

TheIOTbasedWaterDistributionSystemisbasedonArduinoNano.Inthissystem, wecanreducethewastage of water and increase the human liability to keep him alert from the problems e.g., pipe leakage, water overuse etc. The proposed system consists of a water flow sensor for water flow monitoring. Also, we are using a solenoid valve for controlling the water flow in the pipeline. Hence, this system is used for the required distribution of water to any building also detection of any leakage problem so that, no loss of water occurs. These are connected to Arduino Nano. These devices are inexpensive, definitive, highly efficient, and extensible.

Keywords—IoT; Water Management; Arduino Nano; Water flow meter; solenoid.

I. INTRODUCTION

To safeguard India' specuniary success, it is pivotal that enough resources area vailable to meet the necessity of all sectors in futureyears. The country's current resource is witnessing rapid population growth, sectors and we know that water is rudimentary, water management and distribution between sectors is becoming important. Furthermore, water shortage in India is expected to getwors enastheover all population is increasing day by day and it is expected to have a 1.6 billion population by the year 2050.

Negatively,poorwaterplanning,waterscarcity,inadequateimplementationhascreatedasituationthatisdifficulttomanage. The scarcity of water is already evident in remote and urban areas of India, and its distribution and preservation had to be practiced as soon as possible. The current water distribution and management system involve human practice to control the system and unfettered access is given to the consumers without monitoring it. Thus the IOT enabled system has been brought into play to reduce the human practice, save water through leakage and equal distribution among theend-users.

II. IDENTIFIED PROBLEM

Now a day's people living in flats face a lot of water problem issues. Its basically the amount of water being distributed aroundeachflat,sowehavecomeupwithaplantoautomate,suchthatwecanhavecontrolovertheamount of waterperflatas well as controlling each section with a secured connection to turn on and off thetap. Also, insummer limited amount of water is being provided to create an unequal distribution of water.

We, therefore, decided that there was a problem and that an efficient solution wasneeded.

III. PURPOSE ANDSCOPE

- 1. To stop wastage ofwater.
- 2. To distribute equal amount of water to each flat in abuilding.
- 3. Easy to repair a tap or fix a brokentap.
- 4. Gives the amount of water consumed in aday.
- 5. To control the tap throughIOT.

IV. METHOD

The sensors used in the projected system are water flow sensor, solenoid, relay, Arduino nano, Wi-Fi-module, and switch. The system works with an Arduino as a microcontroller. Water flow sensors used leakage well are in the system detect to theamountofwatertoeachflatthatarepredetermined. The system is designed in such a way that it collects data from the water pipes, of any diameter also whose water flow rate can be monitored. Whenever the allocated value reaches the system generates alert that automatic switch is used to turn on and off the motor, which is embedded in mobile application. Below figure shows the flow diagram.

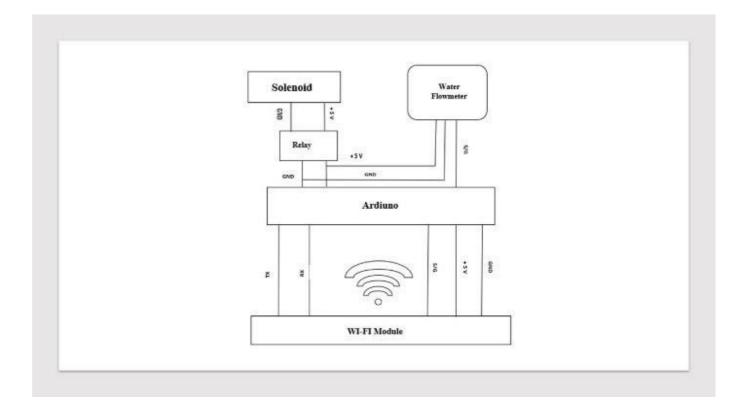


Fig. 1 BLOCK DIAGRAM

At first a value is assigned in mobile through a server which is connected to Wi-Fi and Arduino nano. When the waterflows through the water flow sensor the reading is given to nano.

Then the condition is checked. When the condition fails. The water isstopped by the water flows ensor if the condition is true the water flows. In the case of emergency like if tap breaks or leakage

occurtheusercanturnthetapofbythecommandorbyswitch. Thereading of water flow has been monitored in realtime. Also, through this method we can have distribution of water in every block with some limit. The distribution of water limit could be given by the user's demand. By the website we can see the exact storage and available in realtime. The total water converted to volume for distribution purpose. The nallocate the water as per requirement per flat. Flow meter

at each flat will measure the water flow provided in each flat as well as leakage will be detected if its ubsists. After automatical location Arduinowill shut down the water supply. The water utilization details will be updated time to time to time to time to the contract of the cont

inrealtimeandnotificationwillgotoaregisteredmobilenumberthatToday'swatersupplyisoversothatuser willalsobecome alert while spending water. All this detail will be uploaded on a webserver. Through this we can provide billing per water usage and get to know the storage purpose. If any flat user wants to use more water, he/she have to login through the mobile application. Put the complete information like Username, wing no, flat number and required amount of water. Depending upon the quantity of water requested, the data will be verified against the available storageandonlysomepercentoftheavailableamountofwatercanbereleasedforthedemandeduser. Finalbil lingwillbedone by considering extra usage of water ondemand.

V.FUTURESCOPE

- 1. To use AI and ML to make it more efficient.
- 2. To increase the processing speed and make it more Ulfriendly.
- 3. Trying to make it more costeffective.
- 4. To make this system more secure from malware attacks andthreat.

VI. RESULTS

The system is designed in such a way that it collects data from the water pipes, of any diameter, whose water flow the rate can be a considered from the water pipes. The system is designed in such as well as the considered from the water pipes, of any diameter, whose water flow the rate can be a considered from the water pipes. The system is designed in such as well as the considered from the water pipes, of any diameter, whose water flow the rate can be a considered from the water pipes. The system is designed in the considered from the water pipes are the considered from the water pipes. The considered from the water pipes are the considered from the water pipes are the considered from the water pipes. The considered from the water pipes are the considered from the water pipes are the considered from the water pipes. The considered from the water pipes are the considered from the water pipes are the considered from the water pipes are the considered from the considered from the water pipes are the considered from the considere

bemonitored. Wheneverthere is a continuous abnormal usage of water through a water pipe or the limit gets crossed, the system generates alert that would be sent to the concerned authorities and it is detected by placing water flow sensors at the pipe, the difference between the flow rates is the leakage detection of the same pipe and if the limit gets crossed the water low is stopped.

Anautomatics witch is used to activate and deactivate the waterflow, which is integrated into the mobile app.

III. HARDWARE CONNECTION

In the hardware connection we have build the prototype model by using the components and methods as discussed above. In fig 2 you can see the hardware wire connections. Which we were able to do by the use of Jumping wires and breadboard. in fig 3 we have used a pink bucket as the main tank which is representing the main tank of the building and the pipe as the pipeline of the building also assuming that this connection will be going to a flat as the entry point hence keeping our system at the entry point of the flat and green bucket which we are assuming it as the end user to a flat.




Fig. 2 PROTOTYPE USING THE ABOVE-MENTIONED SYSTEM AND COMPONENT



fig. 3 pink bucket as the main tank and the pipe as the pipeline and green bucket as the end user to a flat

IV. SOFTWARE

This is the code that we have used to check the reading and to monitor the water flow.

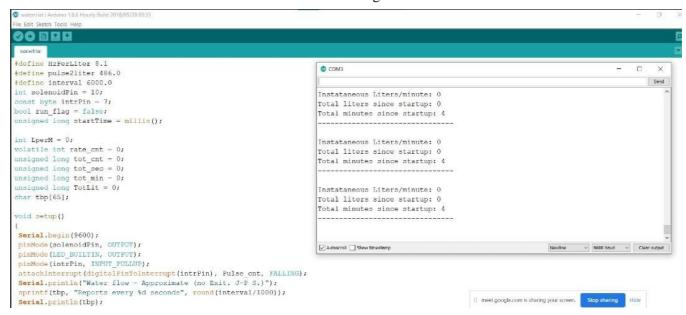


Fig. 4 WATER FLOW CODE

V. C

ONCLUSION

The IOT based water distribution system is mainly used for proper and equal sharing of water resources. In our day to day life, we all know water resource is mainly needed. This system is designed for the conservation of the water resource for future generations as well as to full fill their demands for the water resource. Our system is designed with different sensors and devices. The flow sensor detects the quantity of water consumption and leak detection. The solenoid valve will get closed when the given limit is consumed by the user or continuous flow of water occur more than the usual time limit. Hence, the water will not be supplied till it the procedure is done. By using this method user will get to know or gets alert from the usage of water and outflow of water too. With the help of this system, the usage and conservation will be done by every user. As we know, residential

buildings, hostels, apartments, hotel rooms, etc., generally, water needs are higher. Our system is therefore very useful for conserving water resources and providing an appropriate and effective solution to the current housing water problem.

REFERENCES

- [1] S. Goswami and A. Ray, "Iot and cloud computing based smart water metering system, 2020 international conference on power electronics and iotapplica- tions in renewable energy and its control," 2020.
- [2] Myakal, V. Kota, N. Rapelli, R. Prachi, and Rajarapollu, "IOT Based smart water management, monitoring and distribution system for an apartment," Proceedings of the International Conference on Intelligent computing and control systems (ICICCS 2019) IEEE Xplore Part Number.
- [3] M. M. Mr and Srihari, "Intelligent water distribution and management system using internet of things," Proceedings of the International Conference on Inventive Research in Computing Applications (ICIRCA 2018) IEEE Xplore Compliant Part number, vol. ISBN, pp. 978–979.
- [4] M. S. N. Rengaswamy, B. Prabha, O. Vishal, and Deepak, "IOT Based Smart Water System," Proceedings of the International Conference on Communication and Electronics System (ICCES 2018) IEEE Xplore Part Number, vol. ISBN, pp. 978–979.
- [5] W. Wu and V. Radhakrishnan, "IOT technology for Smart Water System," IEEE 20th International Conference on High Performance Computing and Communications; IEEE 16th International Conference on Smart City; IEEE 4th Intl. Conference on Data science and Systems, 2018.
- [6] Haya Sammaneh, Muhannad AI-Jabi, IOT-Enabled Adaptive Smart Water Distribution Management System, 2019 International Conference on Promising Electronic Technologies (ICPET).