Spam Identification in Social Media Using Agglomerative Clustering B.Rekha¹, Dr. K. F.Bharati²

¹M.TechComputer Science, Department of Computer Science and Engineering, JNTU College of Engineering, JNTU University, Ananthapuramu, Andhra Pradesh.

²Assistant Professor, Department of Computer Science and Engineering, JNTUA College of Engineering, JNTU University, Ananthapuramu, Andhra Pradesh.

Abstract

Online Social networking sites, such as Twitter and Facebook, permit users to remain in contact with individuals. Additionally, they allow users to connect and create communities with one another. Online Social Networks (OSNs) are primarily used for various innocuous intention; they have become profitable aim which leads to cyber crimes and attacked by social bots due to their open essence, heavy users, and a rapid and often excessive increase in real-time messaging. It is expected that the rapid growth in global spam volume would undermine research work using social media data, challenging data integrity, driven by the detection and filtering of spam content in social media data. Researchers have proposed several approaches to address these The Earlier systems consist of a crossover approach misusing network based problems. highlights with metadata, content, and communication-based highlights to identify robotized spammers on Twitter. Spammers are commonly planted in OSNs. Various variants of spammers, ranging from traditional spammers to current issue spammers, are extensively studied in the legal challenges associated to the handling of spamming and found that such risks have dire implications for various internet parties. In this paper, unlike current approaches to characterizing spammers on the basis of their profiles. We have applied spam detection for a single user having multiple spams from different websites can be achieved by using hierarchical agglomerative clustering. A hierarchical clustering algorithm i.e., an agglomerative algorithm in which each element is clustered in its cluster. Until all the elements belong to one cluster, these clusters are combined iteratively. We have applied a set of elements where the distances are given as input between them. Accuracy, precision, recall, f1 score is calculated efficiently.

Keywords - Online Social Networking (OSN), spammers, social network security, Twitter

I. INTRODUCTION

Twitter provides online broadcast medium wich provides short blog service with a broad user base, considers a typical Online Social Network (OSN) and it draws customers from various life style and different peoples with different ages. OSNs allow users be to stay up to date with nears and dearest people like family members, friends, individuals and relatives with common attentiveness, professions, and intentions. Moreover, these permit users be to attach and make communities. Individuals will become members of online social networks by registering. The registration consists of details like name, date of birth, birthday, gender, occption and alternative personal details. Many OSNs being present at net, twitter and facebook be square measure being the foremost widespread in OSN. The square measure enclosed i.e, facebook and twitter within the list of the highest ten sites within the world[1]. Twitter supported within the year 2006 permit the users to post their read, categorical their views, conditions, and news. The alternative type data of tweets is confined to the level of 280 characters. With no critical barrier, OSN Twitter let to follow users favorite athletes, politicians, celebrities and news outlets and it also let to purchase content by users. A counterpart will receive standing updates from either the signed account through the subsequent activity. Whereas Twitter et al.[2][3] operate mainly for numerous benign applications, and they need been created money-making targets for cybercriminals and social bots because of open nature, a rapid increase in real-time communication and large user base.

Furthermore classic cyber attacks, includes phishing, spamming and download drive, online social networks are the incubators of diverse and sophisticated threats and attacks, like cyberbullying, disinformation propagation, identity disappointment, stalking, violent extremism, and various illegal activities. Classical assaults have developed over the years to avoid mechanisms of detection into sophisticated attacks. A second report submitted in 2014 August shows that nearly 14% of spambots accounts are present in twitter, and nearly 9.3% are of all spam tweets, the US Securities and Exchange Commission reports. The magnitude of cybercrime being committed by spambots can be seen in such studies and research and how OSNs are the paradise of this type of crime. Spammers can exploit networks structure and trust for various illegal applications, although they are less than benign lesions.

Some of the security issues state that Social Networking Sites (OSNs) online are vulnerable to protection and privacy problems because they process the user information daily[4]. Users of OSNs are subject to different attacks: (i) Viruses:- Social networks are used by spammers as a platform; Transmission of malicious information to the user interface is done. (ii) Phishing attacks:-the sensitive information of the user is obtained by imitating like a genine third party. (iii) Spammers:- Spam messages are send to social network users. (iv) Sybil(false) attack:- An assailant acquires many false identities and appears to be legitimate in the system to kill the reputations of honest network users. (v) Social rewards:- fake profiles series are created to obtain personal information from users. (vi) Clone attacks and identity robbery:- if attackers create a user profile in a network or network that is already in use so that they can fool cloned user friends. If victims accept requests from their friends from cloned identities, attackers may access their details. These attacks consume additional user and device resources.

Spammers are disruptive users who contaminate genuine user information and, in turn, endanger social network security and confidentiality. Spammers are primarily responsible for transferring spam, phishing, distributing pornography, and compromising the information's availability. The types of spammers are listed below:

- *Phishers:* users who collect personal information from other genuine users like a regular user.
- *Fake accounts:* users who embody actual users' profiles to spend spam content on the network to friends of the user or other users.
- *Promoters:* Those who send malicious ad links to others for the intent of obtaining their personal information.

II. RELATED WORK

Spam isn't really new. They were the root of problems from the beginning of Internet evolution and were still in their infancy during the Advanced Research Project Agency Network (ARPANET)[5][6][7]. Spam was first recorded on the ARPANET network in 1978. Spam was not a significant issue during this period and was not given enough consideration. Spammers have evolved and matured over time, analogous to e-mail spammers' evolution to temporary socialbots. Researches have been developed various approaches to deal with an ever and reconstructive problem. These strategies concentrate on different spammers, beginning with the spammers spam recognition and defaulters like socialbots and spambots in modern and sophisticated form. During spamming, Sahami et al. proposed a textual, nontextual, and features of domain in the first few days when e-mail systems were the foremost perpetrators and by learning the naive Bayes for distinguish the spam messages from the legitimate ones. Schafer suggested metadata based approaches for botnets for propagating mail spam depending on the bases of infiltrated e-mail addresses. Gao et al. have studied spam campaigns on Facebook. Use a graph of similarity depending on the semanticized similar posts and Uniform Resorce Locator (URLs) to the same target. Besides, clusters were extracted from the similarity graph, a particular spam campaign for each cluster. After an investigation, they discovered that most sources of spam were compromised accounts that used the belief of users to directly link genuine users to phishing sites.

Spammer-controlled behavior profiles were developed in [10] and used on OSNs. Both studies introduced different sets and tested them on various OSNs to prejudice against the benign consumer of spammers. For the classification on Twitter of malicious and natural accounts, Wang [12] used content and graphic capabilities. Twitter API is used by Wang [12] to crawl data collection, as opposed to honey profiles. In [11], [12], [13], the attributes are used by the author for learning classifiers. Learning classifiers is to differentiate genuine users and spammers present at a variety of online social networks based on content along with interaction. Bots quickly become active in the OSN by merely engaging and participating in-network activities. Amleshwaram et al. proposed to carry out a comprehensive study with a variety of robust features, including the time to evaluate automated spammers. Amleshwaram et al. also track spammers in addition to spambots identification. Spammers have modified strategies to become socially engineered bots, which have been known as socialbots, from typical spamming to spambots. There will be an examination of the experimental evidence of spambots nature and problems because of their occurance.

III. PROPOSED SYSTEM

The features present in interaction, community based-characteristics and properties are very hard to circumvent in the previous section discussions were implementation of existing detection methods [8] of spammer in a limited number. One of such methods was agglomerative clustering. Clustering the pair of clusters with minimal dissent to obtain a new cluster, removing the two clusters combined from further consideration, and repeating this agglomeration process

until the single cluster containing some comments has been obtained. The agglomeration algorithms begin with an initial collection of singleton clusters consisting of all the objects. Hierarchical clustering is a sequence of clusters that are completed on the way. Hierarchical algorithms cluster related artifacts into cluster classes. Two kinds of hierarchical algorithms are available:Bottom-up method — Agglomerative. Begin with several small clusters and merge into larger clusters.Split — Approach top down. Begin with a single cluster instead of splitting it into smaller clusters, as shown in Figure 1.

There are two major agglomeration algorithms groups. The first group algorithms focus on the concepts of matrix theory, and those of the second areais based on graph theory concepts. It can also be called as Bottom-up Approach Hierarchical Clustering or Hierarchical Agglomerative Clustering (HAC). Provides a more descriptive structure compare to unstructured community belongs to flat clusters. The number of clusters does not need to be set in this cluster algorithm. Bottom-up algorithms treat and information as a single-ton cluster simultaneously and subsequently aggregate pairs of data clusters until they are all combined into one cluster which contains total data.

Hierarchical Agglomerative Clustering Algorithm:

Given dataset be (a₁, a₂, a₃,a_N) of size N #distance matrix computed for i=1 to N: # distance matrix is generally symmetric about #primary diagonal so we just compute the lower # part of the primary diagonal for j=1 to i: dist_matr[i][j] = distance[a_i, a_j] consider each data point as singleton cluster repeat two cluster are merged which have minimum distance the distance matrix is updated

unto a single cluster rest.

International Journal of Future Generation Communication and Networking Vol. 14, No. 1, (2021), pp. 696–704

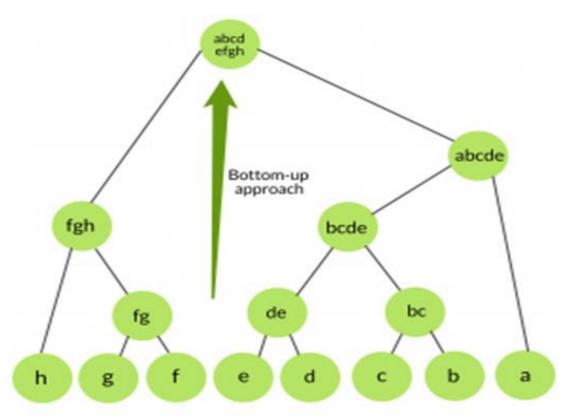


Figure 1: A Hierarchical Agglomerative Clustering Bottom-up Approach.

Dataset: We use the Twitter Data Set [8], which comprises 11,000 users labeled, including 1000 spammers and 10,000 benign users, for the experimental evaluation of a proposed method. This data set also includes the user's following lists and user information, like username, user position, and useridentity of the labeled users. It includes tweets and related information like tweetids, time of tweet, and preferred sum of users. The table I shows a short data collection statistics [9], including all of the users of labeled benign users and spammers and follow-up. Table I shows the data set [8]. Most benign users floder list is not present in this dataset; thus, the contact values and community based characteristics are 0, and biasing of classifiers are done in the spammer detection. So we only take into account cases (1000 spammers and 128 benign users) with a followers list that causes problem with the class imbalance. We use over-sample technique, agglomerate clustering, to overcome this problem.

Feature extraction: Like exisiting in proposed automatic spammer detection system also contains 19 features, which are identical and includes 2 redefined and 6 new features. Based on them three categories are divied: (i)metadata, (ii)content, and (iii)network based functionalities which are relay on data types generally used to evaluate a function. Network based functionality can also be divided into community and interaction based functionality. A file's metadata (tweet) is an information component used to define the file's fundamental attributes. Metadata could be useful in finding a source of information and often proved more important than data. In this group, in the following paragraphs, four characteristics are described and specified.

Retweet Ratio (RR): Content polluters like automated spammers are not smart enough. They

imitate the actions of the human generation of tweets. To create or post tweets and either to retweet using pro-ability approaches, such as the algorithm for the Markov chain, or tweets from the database. The Retweet Ratio can be described as the ratio from the total retweets number by the total tweets number, can measure spamming activity in spammers. Mathematically, user u and RT(u) be number of tweets posted is defined using Equation (i). For benign and spammers, the RR value is supposed to be tiny.

$$RR(U) = \frac{\text{total number of retweets } RT(u)}{\text{total number of tweets } N(u)} \qquad \text{Equation(1)}$$

RR- Retweet Ratio; RT- Total Retweets; u- user; N-Total Tweets;

Automated Tweet Ratio(AR): Tweeting manually is an expensive since every user account needs an individual for function. The configuration is done on spamming accounts with OSN APIs. It is also a public Twitter API, which spammers can efficiently operate for their desired purpose by using multiple accounts. Automatic tweets and APIs were considered tweets posted in the dataset [18] using non-registered third-party software. User u's AR can be stated as ratio between the number of u tweets totally broadcast by make use of API and the number of u tweets totally. The AR is stated mathematically by Equation (ii), where A(u) refers to the u using API for number of tweets.

$$AR(U) = \frac{A(u)}{N(u)}$$
 Equation(2)

AR- Automated Tweet Ratio; A- API; u- user; N-Total Tweets;

Tweet Time standard deviation(TSD): Time analyses can recognize spammers' automation using random generator number algorithms to set up operation time. The automated time of spammers can be defined through time analysis. However, some distributions do obey randomization algorithms. Bots are programmed to be triggered by the time activation function at a given time. There may be limits, including not being available between 11 pm and 2 am.

Tweet Time Interval Standard Deviation(TISD): In comparison to TSD function previously described, the TISD monitors the patterns of consecutive operation over time. Bots usually post tweets in some random generation algorithms at regular intervals.

IV. EXPERIMENTAL RESULTS

Three standard metrics are used to test the proposed strategy: F-Score, False Positive Rate (FPR), and Detection Rate(DR). DR is the detected spammers fraction in all spammers and defined utilizing Equation where True Positive (TP) is the real positives number and spammers,

and False Negatives (FN) are true spammers which are miscategorized as the benign users. False Positive (FP) rate that reflects the benign spammer fraction. False positives reflects the misclassified number of genuine users as spammers, and True Negatives (TN) reflects the benign users number identified as benign. For the evaluation of classifiers, FPR is a necessary parameter, and For a strong classifier, its low value is advisable. Lastly, as given in Equation (iii) F-Score can be described as recall andprecision harmonic mean, where accuracy is specified as the ratio between truely recognised spammers to the users recognised as spammers total number, and recall is just like DR. With using of classifier with a high F-Score value, it is advisable to accurately differentiate spammers and genuine users.

DR- Detection Rate;	FPR- False Positive Rate;
TP- True Positive;	FP- False Positive;
FN- False Negative;	TN- True Negative;

$$DR = \frac{TP}{TP + FN}$$

$$FPR = \frac{FP}{FP + TN}$$

$$Accuracy = \frac{TP + TN}{TP + TN + FP + FN}$$

$$Precision = \frac{TP}{TP + FP}$$

$$Recall = \frac{TP}{TP + FN}$$

$$F - score = \frac{2 \times precision \times recall}{precision + recall}$$

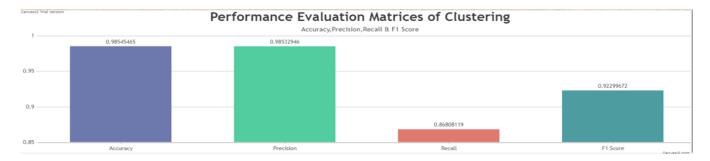
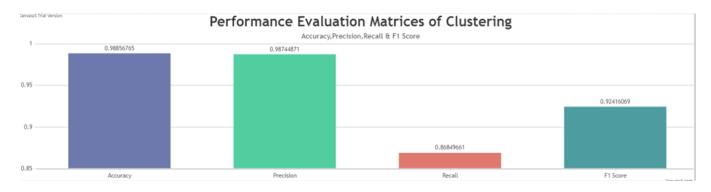


Figure 2: Accuracy, precision, recall and F1 Score.

The evaluation performance of matrics classifiers can be seen in Figure 2, where the bar graph is presented with parameters such as accuracy, precision, recall and F1 Score. It proves that our proposed model is working better in detecting spam on Twitter using agglomerative clustering.



The metrics will change its accuracy, precision, recall and F1 Score accordingly change with the deletion or updation of raw data in the dataset.

V. CONCLUSION

This project discuss about a hybrid approach, agglomerative clustering, for make use of community based features which are metadata, content, and interaction based features to identify automated spammers on Twitter. In general spammers are placed in online social networks for some reasons, but with the absence any original identity protects spammers from easily entering the trustworthy networks of benign users. As a result, several users are followed by spammers randomly but followed them back by rarely, so among these followers and following results in low edge density. This kind of spammer interaction pattern can be able to used to develop effective spammers, and therefore any set of features can at no time be considered outright and enough, as spammers continue to change their behavior of operating to avoid detection mechanisms.

Moreover, a user may function as a benign user in the network and then, for some reason, commence illegal activities as a spammer. Even the analysis of log data may lead to the wrong characterization under this circumstance. Applying our model to any social media platform such as Facebook and it is one of the interesting research paths for the future. Besides, studying of spammers' time trends may disclose some interesting trends as it could be applied to characterize spammers at various granular levels.

REFERENCE

1. M. Fasil and M. Abulaish, "A Hybrid Approach for detecting automated spammers in Twitter," IEEE transactions on information forensics and security, 1556-6013.

- 2. M. Tsikerdekis, IEEE Transactions on Information Forensics and Security, "Identity deception prevention using common contribution network data." 12, no. 1 (2017). 188–199.
- 3. T. M and Anwar. Abulaish, "Rankings of web forum users with radical influence," IEEE Forensics and Security Information Transactions. 10, no. 6, 1289–1298, 2015. 2015.
- 4. Y. I. Musslukhov, Boshmaf, K. Beznosov, and M. "Computer Networks," Ripeanu, "Social Networks Design and Analysis." 57, No. 2, 556–578, 2013. 2013.
- 5. M. Dumais, D. Heckerman, and E. Sahami, S. Dumais. The Bayesian approach to e-mail filtering, in Proc, Horvitz. Madison, Wisconsin, 1998, pp. 98–105. Workshop on Text Categorisation Learning.
- 6. C. Schafer, theoretical global travel speed derived from metadata, "Detects of compromised e-mail accounts used in a spam botnet," in the Proc. Naples 2014: ISSRE, Naples, 329–334.
- 7. "Detection of compromised e-mail accounts used for spamming in correlation with notification of origin-destination delivery extracted from metadata," in Proc. TirguMures, 2017, ISDFS, pp. 1–6.
- 8. F. Ahmed, M. Abulaish, "General Statistical Approach for Spam Detection in Online Social Networks," Computer Communications, vol. 36, 10, pp. 1120–1129, 2013.
- 9. Y. Zhu, X. Wang, E. Zhong, N. N. Liu, H. Li, Q. Yang, "Discovering Spammers on Social Networks," in Proc. AAAI-12, Toronto, Ontario, 2012, pp. 52-58.
- 10. G. C. Kruegel, Stringhini, and G. Vigna, 'Spammers identification on social networks,' in Proc. ACSAC, Texas, Austin, 2010, pp. 1–9.
- 11. F. M. and Ahmed. Abulaish, "A generic statistical approach to online social network spam detection," Computer Communications, vol. 36, No. 10, 2013, pp., 1120–1129.
- C. R. Harkreader, Yang, and G. "IEEE Transactions on Information Forensics and Security, vol. Gu, "Empirical assessment and new design for countering emerging Twitter spammers, 8, section 8, pp. 1280-1293, 2013
- C. R. C. Harkreader, Yang, and G. Gu, "Die free or live hard? Empirical evaluation and new design to tackle emerging spammers from Twitter, in Proc. RAID, 2011, pp. 318–337, Menlo Park, California.