NEONATAL HEALTHCARE DIAGNOSIS USING IOT TECHNOLOGY

NIVETHA.B¹, SRIRAM MANISH KUMAR.E²

¹ BME, Jerusalem College of Engineering, Chennai, India <u>nivethabalu89@gmail.com</u> ²EEE, Annamalai Polytechnic College, Chettinad, Tamilnadu,India <u>srirammanish93@gmail.com</u>

Abstract

The main objective of this project is particularly designed and developed for kid and infant ICU's. In health care space and its systems if you see, the deaths because of delayed designation of malady for Infants and Neonates become responsible. to beat this state of affairs, dedicated devices for Infants and Neonates are essential. during this style, IOT with sensors are used for watching all parameters that are additional appropriate for Infants and Neonates and that we conclude results by server connected graphs in system.

KEYWORDS:-IOT,NICU,parameters,monitoring,sensors

1. INTRODUCTION

Recent advances in small miniaturized Micro Electro Mechanical Systems (MEMS) have spread out nice opportunities for the implementation of good environments. particularly within the medical field, many sensors to guage differing types of significant signs (i.e., heartbeat, and body pressure) are developed, therefore facultative the planning of innovative services ready to well improve citizens' aid. during this field, among the many analysis activities already given within the literature, those connected on the employment of the RFID technology square measure principally centered on trailing patients in hospitals and nursing institutes.

One of the best fears of oldsters is that they'd lose their infants. Thus, associate intelligent kid intensive care unit primarily based correct aid system looking forward to active RFID is planned within the paper to scale back some potential risks. The economical and faster observation kid aid system is additionally utilized in any reasonably hospital nursery area, with small sensors integrate RFID wont to sense user's life important signal like blood gas concentration sensors, pulse-based sensors, temperature sensors and lightweight sensors. The system is additionally comprised of RFID-Based Baby area aid System (RBHS), Remote workers car System (RSAS), and Intelligent and Integrated system (I2CS) that is way higher. Never less, the extra time of their kid is commonly the foremost common reasons for folks to lose their own kid. Thus, for healthy infants, sharp sudden infant death syndrome Syndrome (SIDS) is that the most crucial drawback required to be self-addressed. By definition, sudden {infant death syndrome|SIDS|infant death|crib death|cot death|death|sleep apnea} refers to any sharp or unexplained death of an apparently healthy infant aged one month to at least one year. in line with the National SIDS/Infant Death Resource Center, sudden infant death syndrome is accountable for roughly fifty deaths per a hundred,000 births within the U.S. in 2004. Though the causes of sudden infant death syndrome have nevertheless to be explained completely in literatures, having bother respiration has been referred to as the foremost common reason of death. Of course, some inborn factors like disorders within the lungs or glands, metastasis infections, or improper sleeping positions square measure potential causes [1-2]. sudden {infant death syndrome|SIDS|infant death|crib death|cot death|death|sleep apnea} might befall any healthy infant with none recognizable physiological preconditions, and frequently happens throughout sleeping even with none warning signs, like crying, troubled or suffering. Therefore, an efficient metastasis observation system could also be an honest manner for early warning to cut back sudden infant death syndrome risks.

A omnipresent baby aid system supported active RFID is projected during this study, since sharp {infant death|sudden baby death syndrome|SIDS|crib death|cot death|death|sleep apnea}

ISSN: 2233-7857 IJFGCN Copyright@2020 SERSC

Syndrome (SIDS) is closely associated with SP02 in line with philosopher [3] and a most fearful concern for infant folks. A omnipresent baby aid system consists of gas concentration sensors, temperature sensors, active oftenness Identification technology, and computing application. to cut back the potential risks of sudden infant death syndrome, the gas concentration sensors and temperature sensors square measure embedded into the active oftenness Identification tags to discover blood gas concentration anomalies and temperature anomalies of newborn babies Realtime.

2. PROBLEM DESCRIPTION

In all the prevailing technique we've ascertained that, there's no security in care system. Io The info being transmitted the danger of losing privacy will increase thus even our neighbors or employers can apprehend the medication details that we tend to are taking, generally some disreputable hackers can modification the prescription of the patient. this might have an effect on the patient, customers are more and more drawn to the conveniences and edges of the IoT devices most are unaware of security risks. The IoT is anticipated to greatly rework the care trade in rising the doctor-patient relationships with the utilization IOT medical devices. The doctor might remotely monitor the patient and run a designation in real time. Or, ought to patient experiences a unforeseen and abnormal increase in rate, medical proportion might like a method applicable to the patient however this insecure with net connected devices.

3. PROPOSED METHOD

In these days real time based mostly procedures for the babies in intensive care unit baby observance in Asian nation with special attention for individual become uphill task for each less attention and lower periodical observance of those babies continuously can generate the poor latency within the field of care that conjointly causes additional deaths thanks to delayed identification of unwellness for babies within the health care domain. The precocious technology known as IoT could be a complete resolution for the higher than expressed downside, within the space of health care observance system, the dedicated kid Patient observance with IoT enabled devices don't seem to be obtainable. This project involves the device that is very designed and developed for kid and baby ICU's. during this style, the sensors used for observance square measure additional appropriate for Infants and Neonates. Here we have a tendency to used the sensors are wont to measure Temperature, SpO2, force per unit area, pulse and Respiration Rate for the Infants. we have a tendency to projected this style for the betterment of care with social responsibility, to form the collected knowledge simply accessible by each native and remote users, the remainder Web-based paradigm has been adopted. Mainly, a Web-based graphical interface that permits the network operators for managing environmental parameters of detector and mechanism nodes. The created interface permits doctors with specific privileges to access each real time and historical baby knowledge. Such data may also be managed notebook computer (PC) and remotely by the medical workers through a tailor-made mobile software package application, within the receiver aspect, it consists of small controller (msp 430f159), IOT (Wi-Fi) cc3200, lamp, Buzzer, cloud.

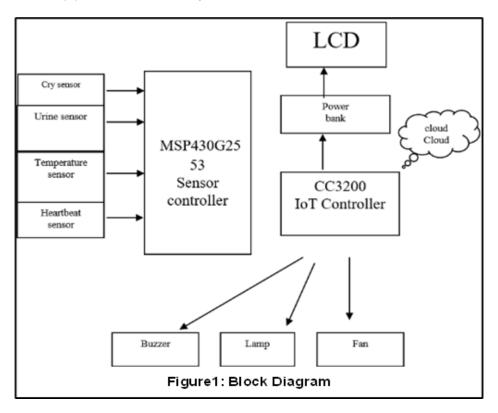
All the detector values should be dump to msp430, then the merchandising values square measure sent to the IOT cc3200 kit. All knowledge can send to the cloud service. Buzzer is that the alarm indication of wetness and temperature.

3.1 Internet Of Things (IOT)

The Internet of Things (IOT) that is a very important topic in technology business, policy, and engineering with natural philosophy artificial intelligence circles and has become headline news in each the specialty press and therefore the common media. This field is embedded in networked merchandise, systems, and sensors, that take lead of advancements within the ways


of computing power, natural philosophy shrinking, and network interconnections to supply new capabilities not antecedently potential.

The Internet of Things is associate rising of technical, social, and economic significance. The thought of mixing computers, sensors, and networks to watch and management devices has existed for many years shown in the fig.



3.2 Hardware Requirements

- Microcontroller MSP430
- IoTCC3200
- Temperature Sensor
- Heartbeat Sensor
- Cry sensor
- Humidity Sensor
- LCD Display
- Analog to Digital Convertor
- Signal Conditioning Unit



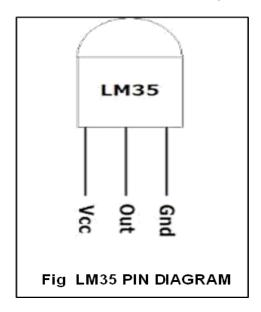
4. APPLICATION

IoT devices may be accustomed varied application like media, environmental watching, Building and residential automation Transportation, Medical and aid systems etc...In our project one amongst the applying health watching.

5.SENSORS

Temperature Sensor (LM35):

The LM35 series ar exactness computer circuit temperature sensors, whose output voltage is linearly proportional to the astronomer (Centigrade) temperature. The LM35 doesn't need any external activity or trimming to produce typical accuracies over a full fifty five to 150C temperature vary. because it attracts solely 60mA for its offer, it's terribly low self-heating, but zero.1C in still air. The LM35 is rated to work over 55-degree temperature.



ISSN: 2233-7857 IJFGCN Copyright@2020 SERSC

Features:

Calibrated directly in astronomer (Centigrade)

- Linear a 10.0Mv/C multiplier factor
- 0.5C accuracy guarantee able(at 25C)
- Rated for full fifty five to 150C vary
- Suitable for remote applications
- Low value thanks to wafer-level trimming
- Operates for four to three volts
- Less than 60mA current drain
- Low self-heating, 0.08C in still air
- Low ohmic resistance output, 0.1X for 1mA load

Special Operating Temperature Range:

- LM35, LM35A-55C to +150C
- LM35C, LM35CA -40C to +110
- LM35D 0C to +100

Humidity Sensor (SY-HS-220): A humidity sensor or detector is associate degree instrument used for mensuration the wetness content within the environmental air or wetness. wetness is troublesome to live accurately.



Figure 4: Humidity Sensor

Heartbeat Sensor:

A person's heartbeat is that the sound of the valves in his/her heart getting or increasing as they force blood from one region to a different. range of times the guts beats per minute (BPM), is that the heart beat rate and beat of the guts is felt in any artery that lies getting ready to the skin is that the pulse. Heartbeat is measured supported optical power variation as lightweight is determined throughout its path through the blood because the heartbeat changes, the essential heartbeat detector consists of a light-weight emitting diode and detector sort of a police investigation resistance or a photodiode. The heartbeat pulse causes a variation within the flow of blood to totally different region of the body, once a tissue is light with a light-weight supply, lightweight emitted by the LED, it either mirrored or transmits the sunshine, a number of {the lightweight|the sunshine} is determined by the blood and therefore the transmitted or mirrored light is received by the sunshine detector. Heartbeat detector is meant to offer digital output of heartbeat once a finger is placed thereon, once a heartbeat detector is functioning, the beat LED flashes in unison with every heartbeat.



Figure 5: Heartbeat Sensor

Features:

- Microcontroller based SMD design
- Heart beat indication by LED
- Compact size
- Working voltage +5V DC

Application:

- Digital rate monitor
- Patient diagnosis system
- Bio-feedback management of AI and application.

SOFTWARE DESCRIPTION

Energia

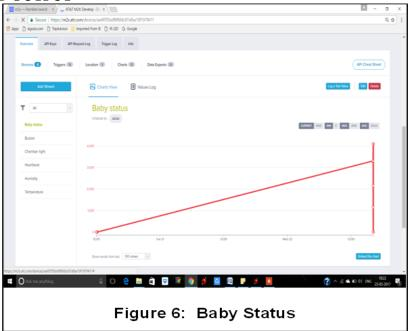
Energia is incredibly innovative ASCII text file natural philosophy prototyping that was discovered by Henry Martyn Robert Wessel's in January,2012 with the goal to activate the Wiring and Adriano framework to the Lone-Star State Instruments MSP430 primarily based Launch Pad. Energia use the mspgcc compiler by Peter partisan and ar supported the Wiring and Arduino framework. this technique consists of associate degree integrated development setting (IDE). The Launch pad that could be a cheap microcontroller board. Lone-Star State Instruments (TI) giving a MSP430, Tiva C and C2000 Launch pad.Each Launch pad is made to supply everything you wish to induce started with microcontroller development. Thelatest version of Energia supports the MSP-EXP430G2, MSP-EXP430FR5739 and TivaTM C Series EK-TM4C123GXL Launch Pads with support for the C2000 base LAUNCHXL-F28027 Launch pad returning before long.

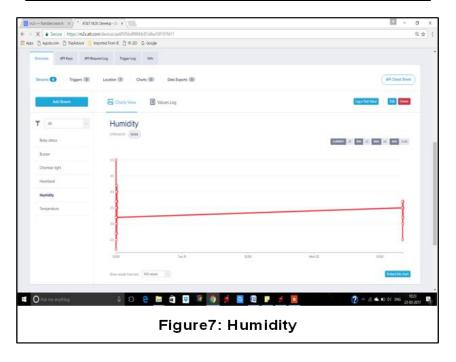
5. RESULT AND DISCUSSION

We have connected IoT with sensors like Temperature, Heartbeat, Humidity and MSP 430 with LCD in Transmitter side. In receiver side we have connected CC3200. From the infants

by using the sensors we sense the data's and sends to the microcontroller and we can view these data's in LCD display and cloud.

IoT CLOUD OUTPUT





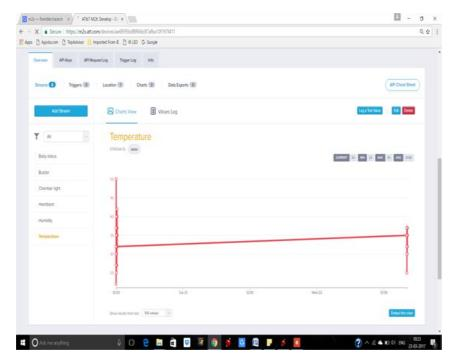


Figure 8: Temperature

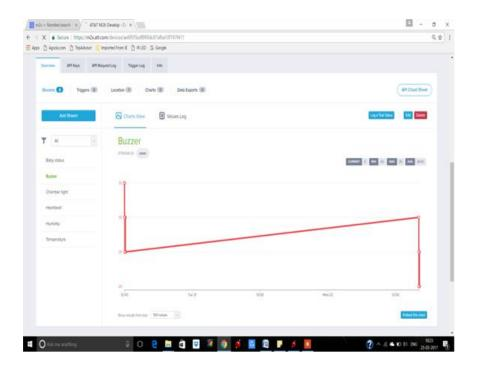


Figure 9: Buzzer

6. CONCLUSION

Thus, we conclude that our IoT innovation project for infant is very helpful for under developed countries. This will surely bring a change in the healthcare monitoring of infants mainly urban areas.

FUTURE WORK

The future work of this project can be enhanced by connecting more sensors to internet which measures various other health parameters & would be beneficial for patient monitoring i.e.

connecting the entire object.

REFERENCES

- 1. <u>Shou-Hsiung Cheng</u> Department of Information Management, Chienkuo Technology University, TaiWan, (2013), "<u>An intelligent infant healthcare system of vital signs integrated by active RFID</u>", Proceedings of the 2013 International Conference on Machine Learning and Cybernetics, Tianjin.
- 2. Batinaet al.L, (2007), "Public-key cryptography for RFID-Tags," in Proc. IEEE Int. Workshop Pervasive Comput. Commun. Secur, pp. 217–222
- 3. Castillejo.P, (2013), "Integration of wearable devices in a wireless sensor network for an E-health application", IEEE Wireless Commun., vol. 20, no. 4, pp. 3849.
- 4. Chirico.M, (2013), "An integrated system based on wireless sensor networks for patient monitoring, localization, and tracking", Ad Hoc Net., vol. 11, pp. 39–53.
- 5. Chou.J, (2014), "An efficient mutual authentication RFID scheme based on elliptic curve cryptography", J. Supercomput., vol. 70, no. 1, pp. 75–94.
- 6. Colella.R (2014), "Advances in the design of smart, multi-function, RFID-enabled devices", Proc.IEEE Antennas Propag, Soc, Int Symp. (APSURSI'14), pp. 1678–1679.
- 7. Jung.J,Myllyla.R ,and Chung.W.Y, (2013), "Wireless machine-to-machinehealthcare solution using android mobile devices in global networks", IEEE Sensors J., vol. 13, no. 2, pp. 1419–1424

ISSN: 2233-7857 IJFGCN Copyright@2020 SERSC